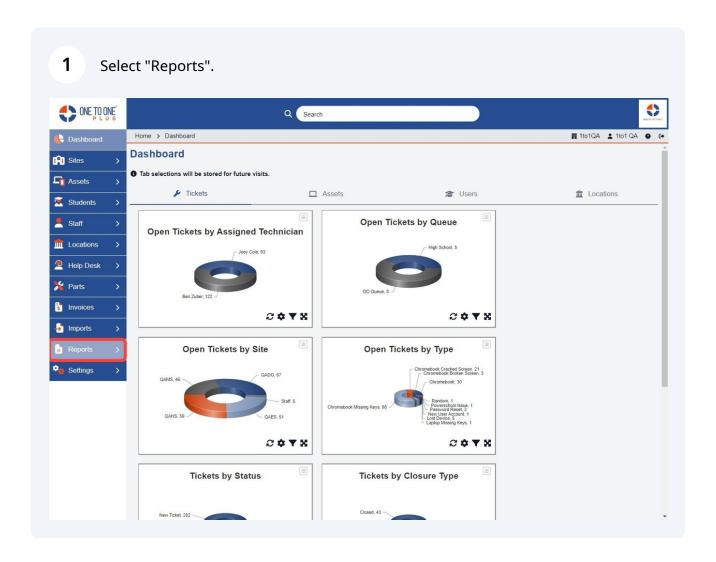
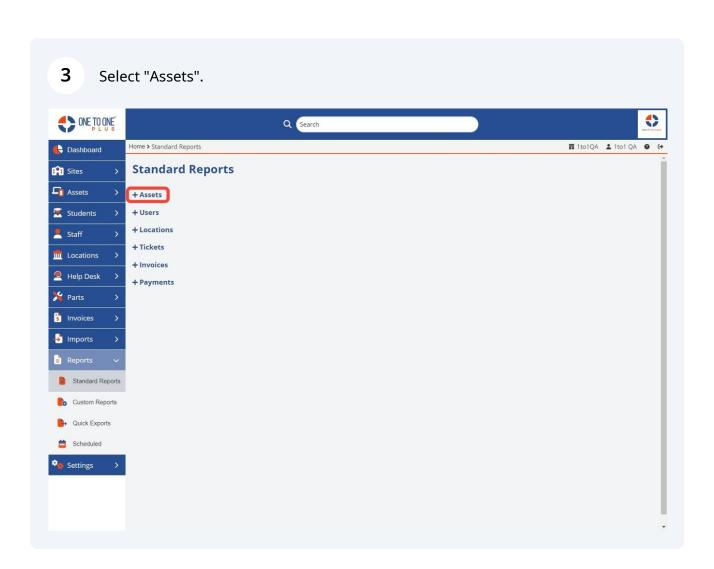
## **Run Asset Reports**



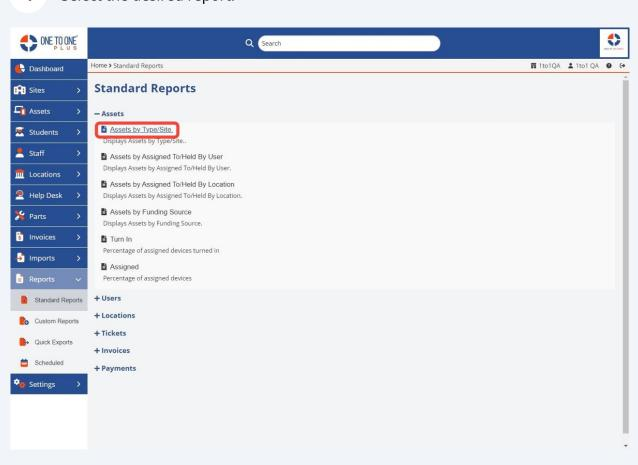
This guide offers a simple way to generate and customize asset reports, helping users save time, track assets efficiently, and gain insights for better decision-making.



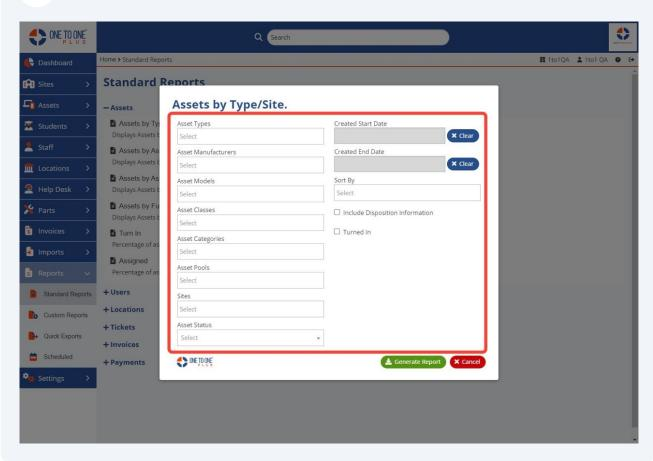
2 Select "Standard Reports". ONE TO ONE Q Search Home > Dashboard **四** 1to1QA ♣ 1to1 QA ● ← Dashboard Dashboard Sites 1 Tab selections will be stored for future visits. Assets Tickets Assets Users Students Staff Open Tickets by Queue Open Tickets by Assigned Technician m Locations Help Desk **%** Parts Invoices COYX 2 O Y X Imports Reports Open Tickets by Site Open Tickets by Type Standard Reports Chromebook Cracked Screen, 21 Chromebook Broken Screen, 3 Custom Reports Quick Exports Scheduled COTX COYX Settings •  $\equiv$ Tickets by Status Tickets by Closure Type



4 Select the desired report.



## Select your options.



Select "Generate Report".

